Extended Abstract Please do not add your name or affiliation

Paper/Poster Title

Assessing awareness and perceptions towards the existence of indigenous foods in Port St Johns of the Eastern Cape South Africa

Abstract prepared for presentation at the 96th Annual Conference of the Agricultural Economics Society, K U Leuven, Belgium

4th - 6th April 2022

Abstract

200 words max

Intolerably high rates of food insecurity and micronutrient deficiencies still provail at an

Intolerably high rates of food insecurity and micronutrient deficiencies still prevail at an alarming rate in rural poor communities who practice subsistence farming. Even though, the indigenous fruits and vegetables are abundantly available and are easily accessible in these rural communities. The consumption of indigenous vegetables and fruits can combat the food insecurity and micro-nutrient deficiencies in the resource-constrained communities. This is attributed to negative perceptions shared among rural communities specifically the younger generation are unaware about the indigenous foods. Against this background, the study was developed to assess awareness and perceptions towards indigenous fruits and vegetables in Port St Johns of the Eastern Cape Province of South Africa.

A multi-stage sampling technique was used to evaluate the availability of the perceptions of households and the contribution of indigenous fruits and vegetables on household food security. A total of 340 respondents were purposively selected in the study area. A positive impact on household food security was revealed suggesting that, consumption of indigenous fruits and vegetables may address rural household dietary diversity and food insecurity. The study therefore argues that indigenous fruits and vegetables may be used as a food security coping strategy at household level in rural areas, given their availability especially in summer. Additionally, dispelling several negative perceptions that were noted and targeting consumption drivers will enhance the food security nexus of indigenous fruits and vegetables at household level.

| Introduction | | 100 – 250 words | |
|--------------|---|-----------------|--|
| | see: www.aeaweb.org/jel/guide/jel.php?class=Q) | | |
| JEL Code | e.g. Energy: Demand and Supply Q41 | | |
| Keywords | Indigenous fruits and vegetables, rural households | | |
| Vermonde | Consumption of indigenous fruits and vegetables, food security, | | |



South Africa is endowed with a great variety of indigenous fruits and vegetables and more than 100 different traditional vegetables have been found, particularly in rural areas (Lewu & Mavengahama, 2010; Dweba & Mearns, 2011; Ntuli et al., 2012). According to Schippers (2000) the indigenous fruit and vegetable food plants are plants which some of their parts such as young, succulent stems and young fruits are culturally accepted and consumed as foods in different regions and locations of the world. Research also highlights that, different tribal people use different concepts to refer to indigenous vegetables. For instance the Sotho and Pedi tribes called it morogo whereas, the Zulu and Xhosa tribes use the term imifino which collectively means indigenous vegetables (Jansen van Rensburg et al., 2007). Abukutsa-Onyango (2007) further argued that, indigenous fruits and vegetables vary according to location, climatic conditions and are specific to ethnic groups. In Addition, Vorster et al. (2007) concluded that the availability of indigenous fruits and vegetables vary according to seasons. Similarly, Jansen van Rensburg et al. (2007) observed that indigenous vegetables are abundant during summer season than in winter but are highly perishable. It has been reported that some of these species have been domesticated or are semi-domesticated while most of them grow as weeds in cultivated farms or wild in uncultivated fields (Matenge et al., 2011; Vorster et al., 2007; Jansen van Rensburg et al., 2007).

Other studies have reported that rural people perceive the populations of indigenous vegetables and fruits to be in decline (Adedoyin & Taylor, 2000; Shackleton, 2003; Vorster *et al.*, 2007). In addition, literature further argues that, for seemingly abundant indigenous foods, people seldom consume all available plant material but are rather selective depending on certain (un)desirable characteristics like leaf hairiness, astringency (bitterness) and leaf size (which influences ease and speed of gathering/harvesting). As a result, not all that is available is consumed (Mavengahama, 2013).

Therefore, the claims of abundance and availability of indigenous foods have not been adequately determined (Mavengahama, 2013). Despite that, such studies with regards their availability are important as a preliminary step in the breeding of these species for desirable traits. These may include low anti-nutrients and low astringency, high micronutrient content as well as high yield of the edible parts (Mavengahama, 2013). Literature further suggests that even the Food Agriculture Organisation (FAO) database on vegetable production in sub-



Saharan Africa fails to capture African Leafy Vegetables currently used by the subcontinent (Smith & Eyzaguirre, 2007).

Methodology 100 – 250 words

The study was conducted in Port St Johns which is located in the Eastern Cape Province of South Africa. Port St Johns is a small coastal town with a variety of hills, sand dunes, rivers and the mountainous terrain that meet its picturesque (OR Tambo District Municipality Integrated Development Plan, 2010). Port St Johns falls under the Port St Johns Local Municipality which belongs to the O.R Tambo District Municipality. The area is located approximately 90 km away from Mthatha (Port St Johns Local Municipality Integrated Development Plan, 2016).

Methods and research Instruments

This study was conducted on the baseline data of the rural households that consumed indigenous foods and those that do not consume them. A cross sectional survey research design was used in the study. Both multi-stage and probability sampling approach was used in this study area. The researcher managed to draw a sample size of 340 out of 670 household heads in these four villages due to limited resources and time constraints using probability sampling approach. The sample size of 340 was a reasonable size that represents the population of the study area.

From the study area, a total of 340 households were selected for participating in the study. A total of 80 households were the consumers of indigenous fruits and vegetables and 260 were the non-consumers making up a total of 340 households. It was found that most of the people in the study area did not consume the indigenous fruits and vegetables. This is attributed to the change of attitude and food preference and tastes towards the consumption of indigenous fruits and vegetables. This has resulted in a number of non-consumers being 260 relative to consumers. The distribution of respondents is summarised in Table 3.1.

Table 3.1: The distribution of respondents with respect to IVs & IFs consumption status.

| Study area | Consumers | Non-consumers | Total |
|---------------|-----------|---------------|-------|
| Port St Johns | 80 | 260 | 340 |



Source: Author (2017)

Data collection and Analysis

The data was collected from the respondents in the study area. A questionnaire was used as the tool to gather information from the respondents. The questionnaire covers both qualitative and quantitative research questions. A qualitative research includes verbal data such as opinions, respondent's experience and feelings about a particular issue. In the case of this study, it includes the perceptions of the respondents on indigenous fruits and vegetables, the food security status of the respondents, the respondents' views about the availability of indigenous fruits and vegetables in the study area. On the other hand, the quantitative method focuses on numerical data which is useful in statistical methods of data analysis. Hughes (2006) noted that the quantitative information validates the description of a research phenomenon. Furthermore, quantitative data includes age, level of income and family size of the respondents. Also, a questionnaire included personal information such as (age, gender, level of education, marital status and occupation). Data was collected in November 2016 during summer season whereby the indigenous fruits and vegetables were abundantly available.

The data was sorted, coded and summarised on Microsoft excel. Stata version 15 was used in analysing the coded data whereby frequencies, counts and percentages were presented in the form of tables and charts. The objectives of the study and their analytical tools are presented in Table 3.2

Table 3.2: The objectives and the analytical tools

| Objectives of the study | Analytical tool | |
|--|--------------------------|--|
| 1. To assess the rural household's attitudes and perceptions | Descriptive statistics | |
| towards indigenous foods. | (Frequency, percentages) | |

Results 100 – 250 words

Click here to enter text.

Table 4.1: Demographic factors of the respondents

| Demographic Variables | | Frequency | Percentage (%) |
|-----------------------|---------|-----------|----------------|
| Age | 20 - 39 | 124 | 36.5 |



| | 40 -59 | 125 | 36.8 |
|--------------------|------------------|-----|------|
| | 60 + | 91 | 26.7 |
| | Total | 340 | 100 |
| Gender | Male | 192 | 56.5 |
| | Female | 148 | 43.5 |
| | Total | 340 | 100 |
| Marital status | Single | 122 | 35.9 |
| | Married | 218 | 64.1 |
| | Total | 340 | 100 |
| Household size | 1 – 3 | 109 | 32 |
| | 4 – 7 | 128 | 37.7 |
| | 8 -11 | 103 | 30.3 |
| | Total | 340 | 100 |
| Level of education | No education | 56 | 16.5 |
| | Primary school | 87 | 25.6 |
| | Secondary school | 197 | 57.9 |
| | Total | 340 | 100 |
| Occupation | Unemployed | 145 | 42.7 |
| | Casual labourers | 92 | 27.1 |
| | Formal employed | 39 | 11.5 |
| | Entrepreneurs | 64 | 18.7 |
| | Total | 340 | 100 |
| Sources of Income | Wages | 92 | 27.1 |
| | Business Profits | 64 | 18.7 |
| | Salaries | 39 | 11.5 |
| | Social grants | 145 | 42.7 |
| | Total | 340 | 100 |
| Level of income | 100 < 1 000 | 88 | 26.1 |
| | 1 100 <2 000 | 170 | 50 |
| | 2 100 < 3 000 | 44 | 13 |
| | 3100 < | 38 | 11 |
| | Total | 340 | 100 |
| Land size | 0.1-1ha | 120 | 35.3 |
| | 1.1-3ha | 176 | 51.8 |
| | 3.1-5ha | 44 | 12.9 |
| | Total | 340 | 100 |

Source: Survey data (2017)

Table 4.1 indicates that 36.5% of the respondents were between the age of 20 and 39 years of age. Also 36.8% of them were between the age of 40 and 59 years of age while 26.7 % of them were above 60 years of age. Gender plays a significant role in the consumption of indigenous fruits and vegetables. The results revealed that most of the respondents (56.5 %) were males and 43.5 % were females. Marital status shows that 35.9% of the respondents were single and 64.1% of them were married. More than half of the respondents had attained secondary (57, 9%) level of education followed by those who had attained only primary level of education (25, 6%) and 16.5% of them had had no formal education.

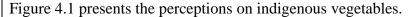


Table 4.1 futher indicates that 37.7% of the respondents had more than four family members while 30.3 % of the respondents had large family size. In terms of occupation, 27 % of the respondents were informal employed and 42.7 % of the respondents were unemployed. Approximately 18.7% of the respondents were involved in the business sector while 11.5% of them were formally employed. It is noted that 42.7 % of the respondents earned their monthly income from social grants and 27.1% of them earned their income from informal employment. Also 18.7% of the respondents earned income from business and 11.5 receive income salaries. It is noted that half of the respondents received an amount that ranged between R1100–R 2000 while 26.1% of the respondents earned less R1 000. With regards to hectors, 51.8% of the respondents own 1 – 3 hectares of land while 35.3 % own less 1 hectare of land.

Rural households' perceptions of indigenous fruits and vegetables consumption

This section presents the results of shared perceptions on the consumption of indigenous fruits and vegetables from the study area. Figure 4.1 and 4.2 below present the summarised perceptions and attitudes on indigenous fruits and vegetables consumption shared by the respondents in the study area.

Shared perceptions on the consumption of indigenous vegetables



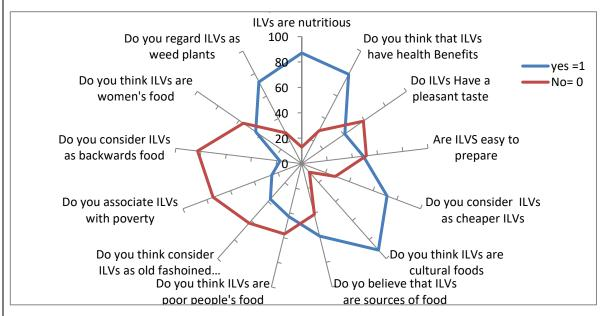


Figure 4.1: Shared perceptions on the consumptions of indigenous vegetables from the study area. Source: Survey data (2017).

From the study area, the results revealed that 87.1% of the respondents believed that indigenous vegetables are nutritious and 12, 9 % of the respondents objected to that perception. The



findings indicate that, the majority of the respondents from the study area associated indigenous vegetables with nutritious foods and this may trigger the consumption of indigenous vegetables. Several previous studies support these findings by highlighting that, indigenous vegetables are known as sources of both micro and macro nutrients (Modi *et al.*, 2006; Maroyi, 2011; Taleni & Goduka, 2013; Jansen van Rensburg *et al.*, 2004; Abukutsa-Onyango *et al.*, 2010).

With reference to perceptions related to health benefits, the results indicated that, 79, 4% of the respondents believed that indigenous vegetables have health benefits and 29, 6% of the respondents did not believe that indigenous vegetables had any health benefits. The findings suggest that, the majority of the respondents share positive perceptions of indigenous vegetables with regards to health benefits which may have positive influence on the use of indigenous vegetables. Similar findings were shared by Demi (2014), Matenge *et al.* (2011) and Thandeka *et al.* (2011) who reported that indigenous vegetables play a crucial role in combating chronic diseases such as HIV/AIDS.

Figure 4.1 further show that, a total of 58,8% of the respondents did not believe that indigenous vegetables have a pleasant taste and this may negatively affect their consumption. Whereas, 41,2% of the respondents believed that, indigenous vegetables had a pleasant taste. Similar observations were shared by Taleni & Goduka (2013) who argued that indigenous vegetables have low status in many communities and it may due to than bitter taste.

Results also indicate that 51.1 % of the respondents did not believe that indigenous vegetables are easy to prepare while the rest believed that indigenous vegetables are easy to prepare. The results suggest that the majority of the respondents believe that indigenous vegetables are not easy to prepare and this may result in a negative influence on the use of indigenous vegetables by households as they may prefer exotic vegetables. Contrary to these findings Vorster *et al.* (2007) argued that the soft, fast-cooking leaves of pumpkin and nightshade species are preferred to the finery leaves of cowpeas and the recipes used to prepare the different leafy vegetables tend to be fairly homogenous within particular cultural groups limiting culinary diversity.

Figure 4.1 further indicates that, 71,8% of the respondents believed that indigenous vegetables are cheaper vegetables than exotic vegetables. The results suggested that, the majority of the respondents believed that, indigenous vegetables are cheaper and this may encourage people to participate in their consumption. The findings of the study are in line with the observations made by Vorster *et al.* (2007) who revealed that indigenous vegetables are widely and freely available.



The results also indicated that, 90,9 % of the selected respondents believed indigenous vegetables are cultural foods, and only 9,1% did not believe that indigenous vegetables are cultural foods. The results suggest that, most of the respondents share positive perceptions of indigenous vegetables with reference to cultural food beliefs and this may promote their consumption. Similarly, findings of the study carried out by Taleni & Goduka (2013) reported that Pedi people considered the collection and consumption of indigenous vegetables as part of their culture as the Pedi Proverb conveys that "meat is a visitor but *morogo* is our daily food". Also, Jansen van Rensburg *et al.* (2007) revealed that, some parts of South Africa indicated differences in cultural preferences for indigenous and the practice of mixing indigenous vegetables in dishes is common.

Figure 4.1 further indicates that 58, 8 % of the respondents believed that indigenous vegetables are their sources of food. The results suggest that, the most of the people share positive perceptions with regards to indigenous vegetables as a source of food and this belief may promote the consumption of indigenous vegetables. These findings are in line with the perceptions shared by Vorster *et al.* (2007) who acknowledged that, indigenous vegetables are additional sources of food due to its ability to grow in these generally marginal areas. Moreover, they are used as sources of food, especially during winter as a source of dried food.

Indigenous vegetables are known as food for the poor, old fashioned food, associated with poverty, seen as food for women, labelled as food for backward people and seen as weeds (Jansen van Rensburg *et al.*, 2007; Vorster *et al.*, 2007; Cloete & Idsard, 2012; Thandeka *et al.*, 2011). However, Figure 4.1 deduced, that 42, 9% of the respondents from the study area believed that indigenous vegetables are poor people's food while, 57, 1% of the respondents did not believe so. In addition, the results revealed that, 37, 4% of the respondents shared the perception that indigenous vegetables are regarded as old fashioned food. Results further revealed that 25, 3% of the respondents from the study area associated indigenous vegetables with poverty while 74, 7% of the respondents did not believe that indigenous vegetables are associated with poverty. Generally, these results indicated, that people from the study area share positive perceptions towards the consumption of indigenous vegetables.

Shared perceptions on the consumption of indigenous fruits

This section presents rural households 'perceptions of indigenous fruits and vegetable consumption as summarised in Figure 4.2 below.



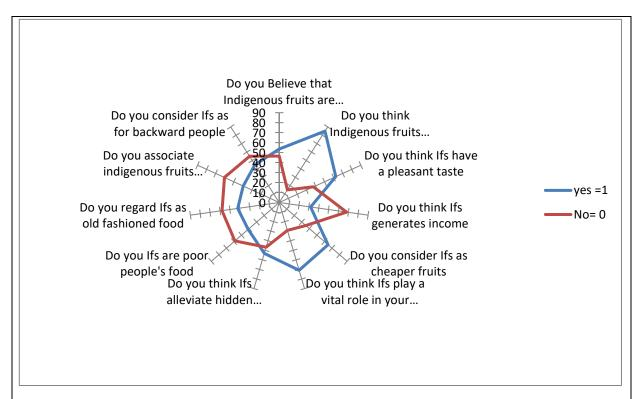


Figure 4.2: Shared perceptions on the consumptions of indigenous fruits from the study area. Source: Survey data (2017).

Figure 4.2 revealed that 53,5% of the respondents from the study area believed that indigenous fruits are nutritious and 46, 5% of the respondents were opposed to these findings. The findings of the study further suggested that, most of the respondents from the study area perceive indigenous fruits as nutritious foods. Both men and women respondents reported that they often consume indigenous fruits in the bush when they fetch the wood. The findings are consistent with those reported by Modi *et al.* (2006), Jansen van Rensburg *et al.*, (2004), Schreckenberg *et al.* (2006), Kalaba (2007) and Oladele (2011) who argued that, indigenous foods (ALVs and Ifs) are known as the important sources of both micro and macro nutrients.

Figure 4.2 indicated that 85% of the respondents believed that indigenous fruits have health benefits while 15% of the respondents did not believe that indigenous fruits had any health benefits. The findings suggested that the majority of the people shared positive perceptions with reference to the health benefits of indigenous fruits and this may positively influence their consumption. Similar observations were reported by Flyman and Afolayan (2006) and Van Jaarsveld *et al.* (2014) who elaborated that indigenous foods (ALVs and Ifs) are important sources of micronutrients including A and C, iron, zinc, folate and other nutrients, minerals and roughage needed to maintain health.



Furthermore, the, results of the study revealed that 62, 4% of the respondents believed that indigenous fruits have a pleasant taste. The findings indicated that most of the people from the study area believe that indigenous fruits have a pleasant taste and this may increase the intake of indigenous fruits by rural households. Similar findings were also shared by Kalaba (2007) reporting that, some of the indigenous fruits in western Kenya are used in porridge as the substitute for sugar by rural people who do not have sugar due to their pleasant taste.

With reference to income generation, the results indicated that 68, 2% of the respondents disagreed with the perception that indigenous fruits generate income. The findings indicate that, the majority of the people did not believe in the income generating potential of indigenous fruits. Previous studies however noted that, there is potential to generate income though indigenous fruits are sold in rural informal markets (Mpala *et al.*, 2015; Kalaba, 2007; Elago & Tjaveondja, 2015).

Figure 4.2 further showed that 68, 2% of the respondents believed that indigenous fruits are cheaper than exotic fruits. The findings are in line with the reports of Matenge *et al.* (2011) who noted that indigenous foods represent a cheap but quality nutrition to the poor both in urban and rural areas where malnutrition is widespread.

Emerging from the results of the study was that, 70, 9% of the respondents believed that indigenous fruits are cultural fruits and 29, 1% of the respondents did not believe so. The results showed that, most of the people associated the consumption of indigenous fruits with their culture. The respondents indicated that, the consumption of indigenous fruits is part of their culture because even their forefathers were consuming indigenous fruits. Similar findings were shared by Ekesa *et al.* (2009) who highlighted that, indigenous fruits are often part of the traditional diet and culture and the subject of a body of indigenous knowledge regarding their use.

With reference to perceptions that indigenous fruits alleviate hidden hunger, the results showed that 53, 2% of the respondents shared the perception that indigenous fruits do alleviate hidden hunger and 46, 8% of the respondents did not believe so. The results revealed that, the majority of the respondents believed that indigenous fruits alleviate hidden poverty and this meant that, most of the people were bound to consume them. The results are consistent with several general comparable findings of Legwaila *et al.* (2011), Jansen van Rensburg *et al.* (2004), Vorster *et al.* (2007), Maroyi, (2011), Schreckenberg *et al.* (2006), Oladele (2011), Kalaba (2007), Ekesa *et al.* (2009), Haule (2016) and Mithofer *et al.*, (2006) who reported that indigenous foods have



the potential to manage hidden hunger and play a crucial role in household food security for the poorer rural people.

Contrary to popular belief that indigenous fruits are regarded as food for poor people, (Cloete & Idsardi, 2012; Modi *et al.*, 2006; Jansen van Rensburg *et al.*, 2007; Oladele 2011; Kalaba, 2007; Haule, 2016; Mithofer *et al.*, 2006; Ekesa *et al.*, 2009; Schreckenberg *et al.*, 2006), the results from the study revealed otherwise. For instance, it could be deduced from the findings of the study that, 58, 8% of the respondents did not believe that indigenous fruits are food for poor people and 41, 2% of the respondents believed that indigenous fruits are foods for poor people. The findings from the study suggested that respondents share positive perceptions with regards to the consumption of indigenous fruits.

Generally, most of the people share positive perceptions about the consumption of indigenous fruits and vegetables. This means that rural people still believe that indigenous fruits and vegetables have a potential contribution towards household food security. Given the positive perceptions shared by the rural communities, it is necessary to look at potential contribution of indigenous fruits and vegetables on household food security. This information is crucial in promoting the consumption of indigenous fruits and vegetables. The following section discusses the potential contribution of indigenous fruits and vegetables on household food security.

Discussion and Conclusion

100 - 250 words

The aim of the study was to assess the awareness and perceptions rural households towards the existence of indigenous fruits and vegetables in Port St Johns of the Eastern Cape Province of South Africa. The study had three objectives; (1) to describe the availability of indigenous fruits and vegetables in rural areas of Port St Johns. (2) to assess the perceptions of rural households on consumption of indigenous fruits and vegetables. Descriptive statistics was used to answer the two objectives of the study. Household dietary diversity index, household food insecurity access scale. With respect to objective one, the study noted that indigenous fruits and vegetables were abundantly available from the study area especially during summer.

The results of the study in the second objective revealed that, the majority of the people from the study area share positive perceptions towards indigenous fruits and vegetables. The most shared positive perceptions were that: (a) indigenous fruits and vegetables are nutritious, (b)



they serve as a source of food, (c) they are cheaper and (d) have health benefits. However, there were some negative perceptions emerging from the results towards indigenous fruits and vegetables. The most shared negative perceptions were that: (a) indigenous fruits and vegetables are associated with poverty, (b) they are regarded as food for poor, (c) they are also regarded as women's foods, (d) in some incidences they are regarded as weeds and (e) lastly they are also considered as old fashioned foods.

The study concludes that indigenous fruits and vegetables were abundantly available in the summer season from the study area and positively perceived by a majority of the respondents, although some negative perceptions were noted in some areas. Several socio-economic factors namely: (gender, age, level of education, household size, garden size, access to formal markets and access to formal credit) were noted as possible drivers of indigenous fruits and vegetable consumption at household level.

